Panasonic®

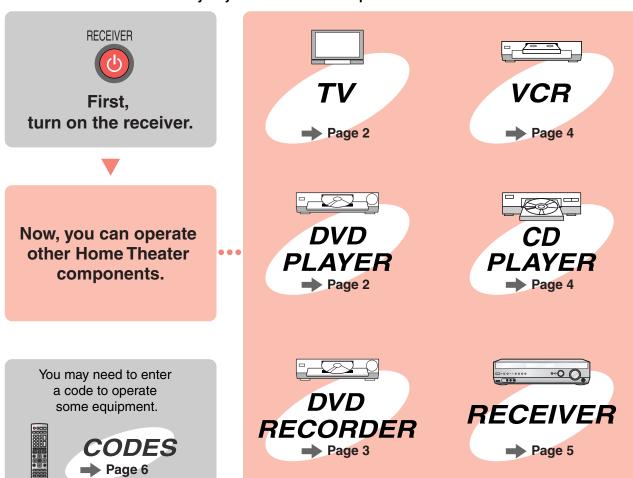
Remote Control Operation Guide

Model No. EUR7722KM0



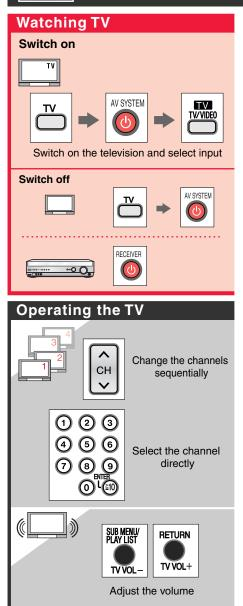
Welcome to the world of Home Theater.

This remote control is the key to your home theater experience.

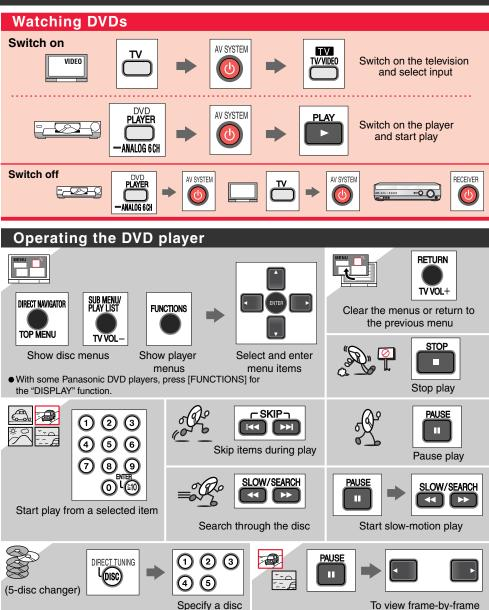


Actual operations depend on your equipment and software. Be sure to read the instructions for the receiver and your other components.

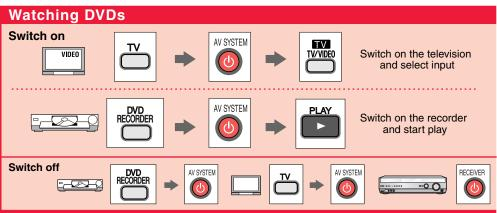
DVD PLAYER

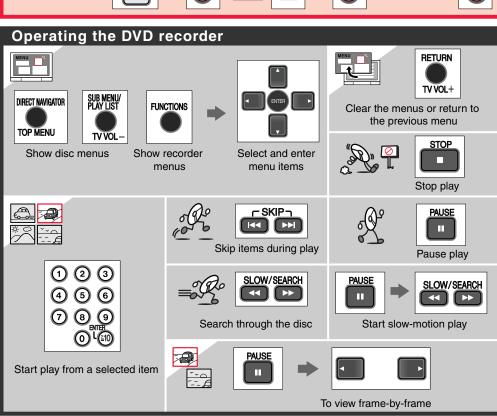






DVD RECORDER







Operating the DVD recorder



Select drive

If it does not change

After performing the following operations, press this button again.

- 1. Press [DVD RECORDER].
- While pressing [ENTER], press and hold [8] for approximately 2 seconds.

To return

In step 2 above, while pressing [ENTER], press and hold [9] for approximately 2 seconds.

The factory setting is [9].

When using a Panasonic DVD recorder

Change the unit's remote control code to match the remote control code of the DVD recorder.

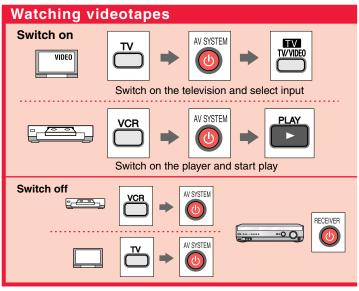
Preparations: Check the remote control code of the DVD recorder.

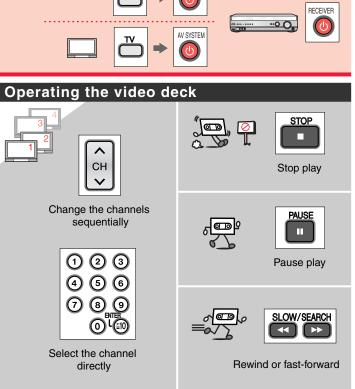
For about one second press [ENTER] and the button ([1], [2] or [3]) which is the same number as the remote control code set by the DVD recorder.

The factory setting is [1].

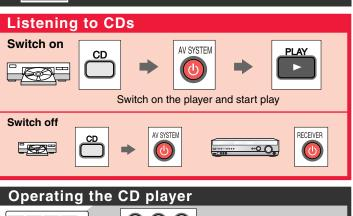


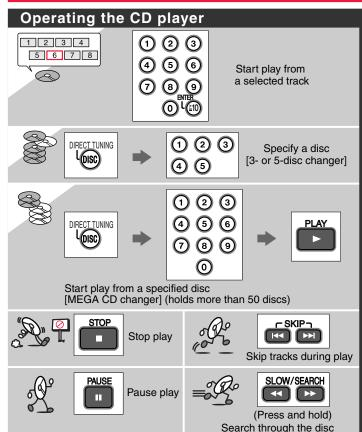
CD PLAYER



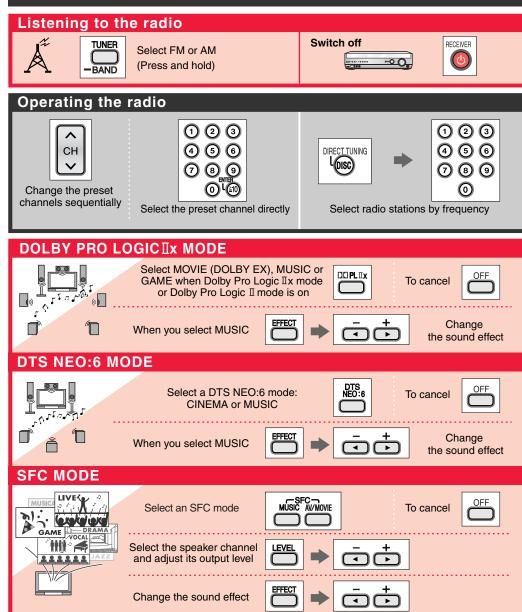




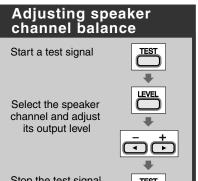


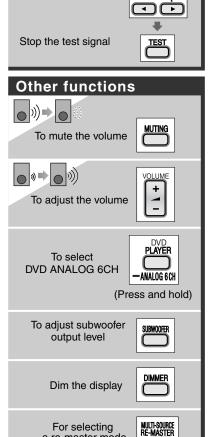


RECEIVER









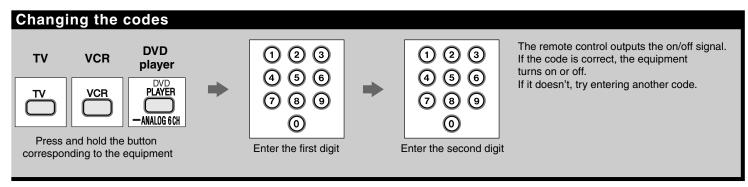
a re-master mode

CODES



This remote control can operate Panasonic and Technics audio-visual equipment that has remote control sensors. You may need to change the remote control code.

It can also operate some other brands of televisions, video cassette players, and DVD players. Check the table for the brand and enter the code as follows.



- Note that this remote control cannot operate some equipment and that it may not be able to perform some operations.
- Re-enter the codes after you change the batteries.

Code table

	TV	VCR	DVD player
Panasonic	01/02/26	01/02/09/33	01/40
Denon	-	_	01/17
Ferguson	_	-	02
Fisher	14	13/14/15/18/ 34	1
Funai	-	08/30	-
G.E.	02/03/07/09	02/03/11	-
GoldStar	07/15	27	_
Go-Video	ı	ı	12
Hitachi	05/07	09/10/11	11
JVC	12	19/25/31/38/ 39/40	09
Kenwood	_	_	15
LXI	03/06/07/10/ 14/15	10/13/14/15/ 18/27/30	

	TV	VCR	DVD player
Magnavox	06/07/11/15/ 22	02/09/12	i
Mitsubishi	07/15/16/21	21/22/28/29	06
NEC	07/15	19/25/31/38	ı
Nordmende	ı	-	02
Philco	06/07	02/09/12/30	ı
Philips	06	02/09/12	04/16
Pioneer	02/10/19	09	03
Polkaudio	1	-	16
Quasar	02	01/02/09/33	ı
Raite	ı	-	13
RCA	03/07/09/13/ 23/24/25	02/03/04/09/ 10/11/12/23/ 24/26	02
Saba	_	_	02

	TV	VCR	DVD player
Sampo	-	1	14
Samsung	ı	-	10
Sanyo	14	14/18/34	-
Sharp	08/21	16/17	08
Shintom	ı	32	1
Sony	04	05/06/07/35/ 36/37	05
Sylvania	06/07/15	02/09/12/30	1
Symphonic	17	30	ı
Technics	-	_	01
Thomson	-	_	02
Toshiba	10/21	23/24	04
Yamaha	-	-	01
Zenith	18/20	20	07/12